
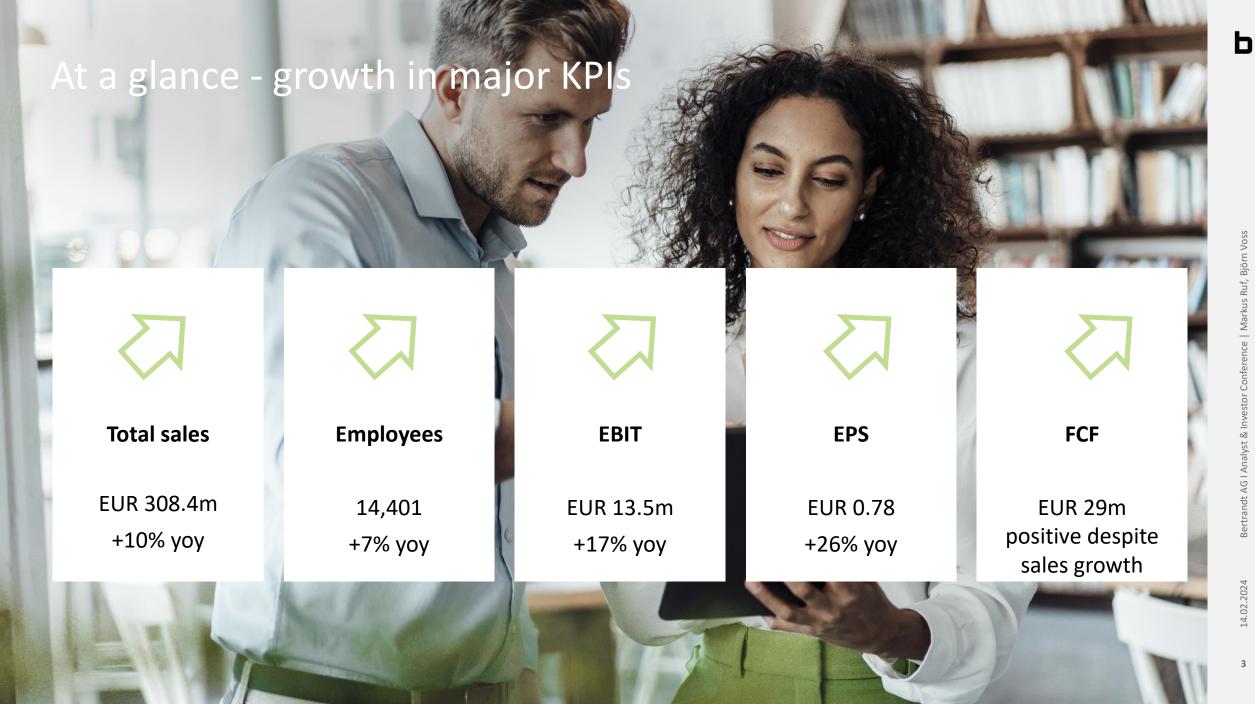


Highlights

- High R&D investments for innovations, competitive products and regulatory requirements
- German Automobile Association (VDA) raised forecast for R&D investments of the German auto industry to EUR 280bn for the period 2024-2028 (2023-2027: EUR 250bn)
- Total sales up by 10% to EUR 308m in Q1 2023/2024
- Very dynamic growth outside of Germany
- Record number of employees: 14,401 people (+985 yoy)
- EBIT up 17% to EUR 13.5m (margin 4.4%)
- Working day (-1 yoy) and ramp-up charges burdening

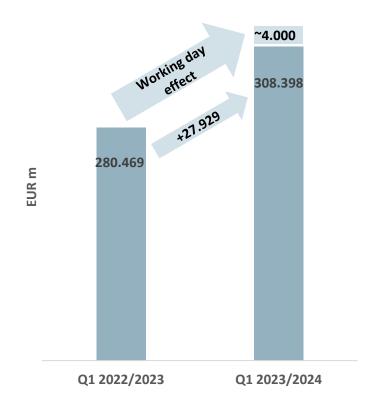






Double-digit top line growth

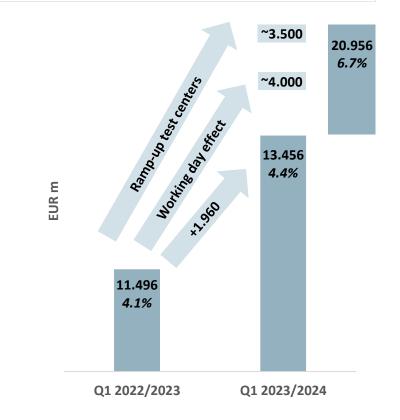
- Total sales up by EUR 27.929m (+10% yoy)
- Increased demand and project awards as well as successful project acquisition
- Active inflation management
- Significant growth abroad (~30% yoy)



Disproportionate EBIT growth

- EBIT up by EUR 1.960m (+17% yoy)
- Margin improvement of +30bp yoy
- Rising topline and inflation management
- One working day less and ramp-up charges burdening

Working days* *rounded	Q1	Q2	Q3	Q4	Total
2023/2024	61	63	61	65	250
2022/2023	62	64	60	64	250
Delta	-1	-1	+1	+1	+/-0



Positive development in all segments

Digital Engineering:

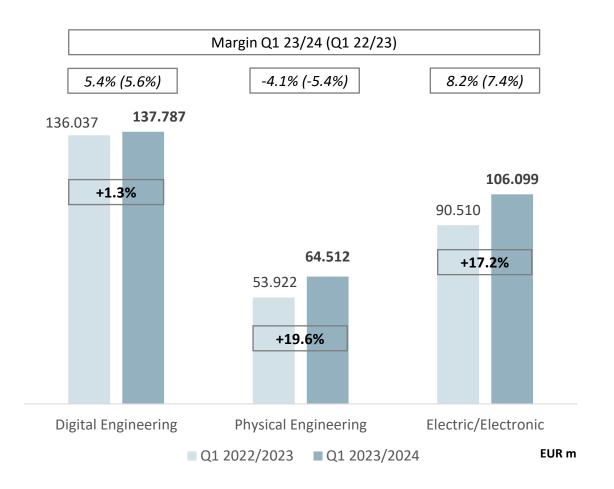
Temporary projected-related normalization of growth

Physical Engineering:

Late-cycle recovery after pandemic, improved capacity utilization since H2 2023, but ramp-up still burdening

Electric/Electronic:

Megatrends digitalization, software and electrification drive demand



Status test center

Topic	Comment		
Request/Concept for Improvement (Ertüchtigungsverlangen)	Three weeks of maintenance and downtime in November/December 2023		
Technical readiness at ~90%; remaining repair works	Ongoing January/February 2024		
Technical readiness at 100%	Expected from March/April 2024		
Sales initiatives	Normalization/Optimization expected within the next quarters; Q2/Q3 still loss-making, Q4 break-even reasonable		

P&L KPIs

Item (EUR m)	Q1 2023/2024	Ratio (%)	Q1 2022/2023	Ratio (%)	Comment
Total sales	308.398	-	280.469	-	+10% yoy; dynamic international growth
Material expenses	-39.173	12.7%	-35.791	12.8%	Increase inline with top line
Personnel expenses	-217.994	70.7%	-197.715	70.5%	Headcount/wage increase
D&A	-14.146	4.6%	-14.155	5.0%	Stable yoy
Other operating expenses	-24.577	8.0%	-22.962	8.2%	Top line growth, rising sales initiatives, insurances, FX
Income tax rate	25.8%	-	31.7%	-	Use of revaluation of foreign tax loss carryforwards

Balance sheet KPIs

Item (EUR m)	Q1 2023/2024	2022/2023	Comment
Non-current assets	945.957	956.120	Regular D&A vs Capex, current assets stable
Working Capital	319.278	349.167	Release of working capital
Cash and cash equivalents	137.955	121.360	Up yoy
Equity	461.650	454.627	
Equity ratio	48.8%	47.5%	Further strengthening of balance sheet
Gearing (%) - NFD*/equity * incl. other fin. liab. (incl. leasing)	38.0%	46.0%	Seasonal fluctuation driven by WC/FCF development

Forecast for FY 2023/2024

- Challenging and regionally heterogeneous economic conditions
- External factors (e.g. inflation, effects of geopolitical tensions) are outside the management's sphere of influence
- Regulatory requirements, competitive and innovation pressure drive investment in R&D
- Market analyses confirm growth prospects and market drivers for development service providers



Forecast 2023/2024 - Confirmed



70-110

million Euro growth in total revenues



5-7%

EBIT margin (previous year: 4.3%)



Positive


Cash flow from operating activities



million Euro CapEx

Take aways Q1 2023/2024

- Double-digit top line growth
- Significant international growth
- Increase in earnings thanks to better capacity utilization and active inflation management, but ramp-up and working days burdening
- Further strengthening of the balance sheet
- Positive outlook confirmed



Bertrandt: reasons to invest

#1-3

Market leading positioning

- Experienced expert organization
- Long-lasting & established customer relations
- Deep engineering know-how

+6.5%

CAGR 2020-2030

Growing and resilient R&D market

- Mega trends
- Innovation pressure
- Regulation

-60%

CapEx

2022/23 vs 2018/19

Asset light business model

- Broad IT, software and electronic skills
- Capex below D&A
- Hardware investment cycle finished

>170,000

Incoming CVs 2022/23

Recruiting power

- Proven track-record in recruiting, hiring and training
- Strong employer brand and retention measures
- Various employee benefits

49%

Equity ratio Q1 2023/24

Strong financial partner

- Solid balance sheet KPIs
- Focus on cash and earnings
- Holistic ESG strategy aligned to industry and customer targets







Financial calendar

14 February 2024 Q1 2022/2023

21 February 2024 AGM (Sindelfingen)

15 May 2024 Q2 2022/2023, Capital Market Day (Ehningen)

05 August 2024 Q3 2022/2023

12 December 2024 FY 2022/2023, Investor, Analyst & Press conferences

FY 2022/2023 Annual Report incl. Sustainability Report (ESG)



Contact details

Markus Ruf

Member of the Board, Finance

Björn Voss

Head of Group Investor Relations and M&A



Bertrandt AG, Birkensee 1, 71139 Ehningen, Germany



+49 7034 656 13076



bjoern.voss@bertrandt.com



www.bertrandt.com

Disclaimer

This presentation contains, among other things, certain forward-looking statements about future developments that are based on management's current estimates. Such statements are subject to certain risks and uncertainties. If any of these or other uncertainties materialize, or if the assumptions underlying any of these statements prove incorrect, then actual results may be materially different from those expressed or implied by such statements. We do not intend, nor do we assume any obligation, to update forward-looking statements on an ongoing basis, as they speak only as of the date they are made.

Insofar as this presentation refers to statements by third parties, namely analysts' estimates, the Company does not adopt these as its own, nor does it evaluate or comment on them in any other way, nor does it claim to be complete in this respect.

The masculine form of speech is used for better readability. It is used to address all genders equally.

