



Investor Presentation

Bertrandt AG

December 2020



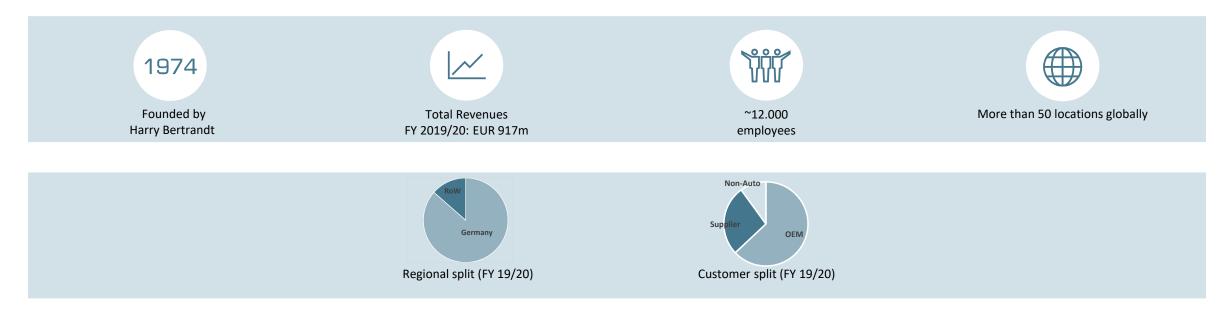
INVESTOR PRESENTATION

BERTRANDT AT A GLANCE

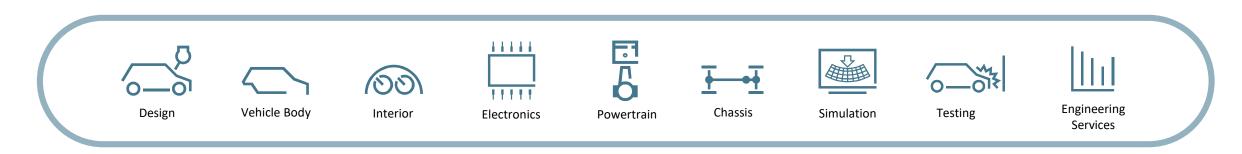
Bertrandt AG



Bertrandt Group

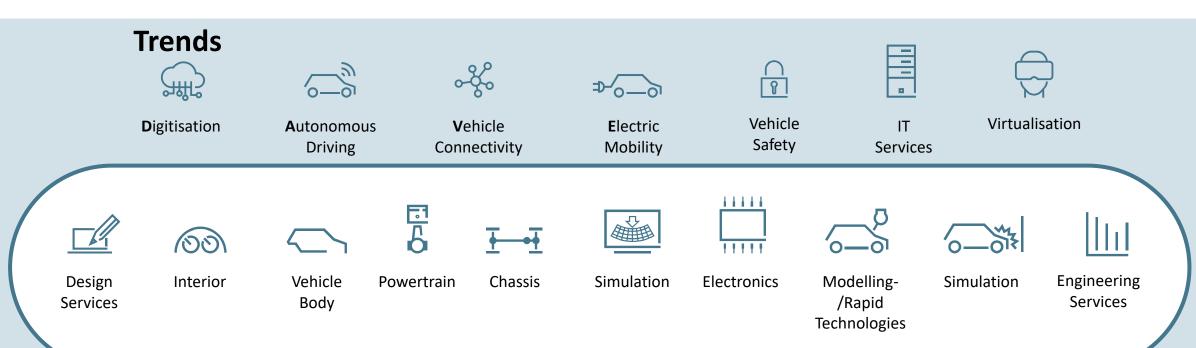


From the initial idea to production readiness





Range of services: focus on DAVE



Industries



















Automobile Industrie

Aerospace & Defense

Commercial Vehicles

Agriculture

Motorcycle

Electric Industry

Mechanical-/Plant Engineering

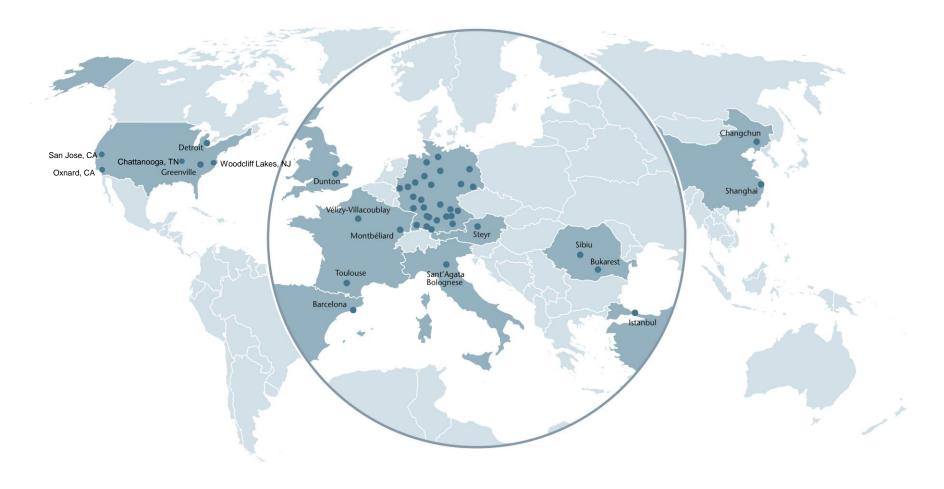
Medical

Energy **Engineering Management**



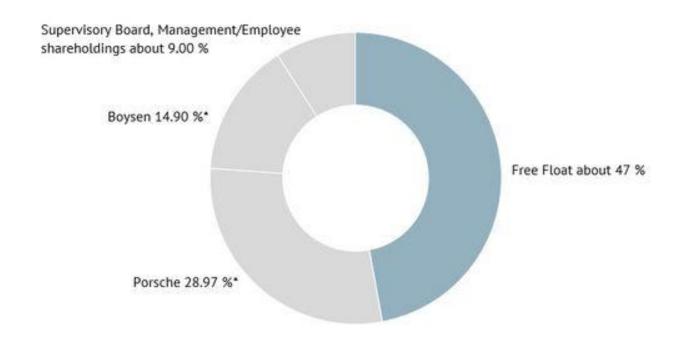
We want to be close to our customers – decentralized organization

Ca. 12,000 employees at more than 50 locations in Europe, the USA and China.



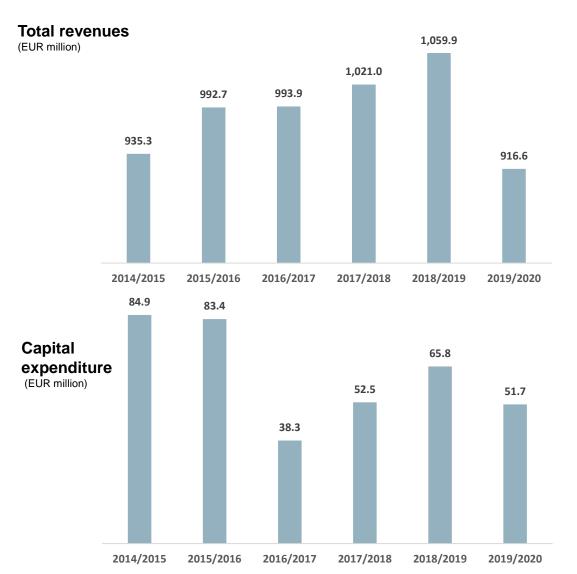


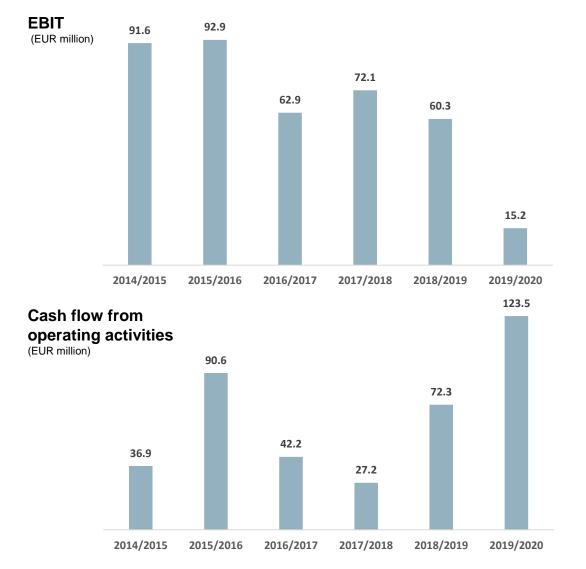
Shareholder structure





Key figures development







INVESTOR PRESENTATION

Bertrandt AG

MARKETS AND CUSTOMER ENVIRONMENT



Current market and customer environment: Automotive industry





Mid-term trends: Automotive industry



- Industry transformation continues
- Pre-Corona car sales not expected before 2023
- Regional recovery heterogenous



- Further regulations (e.g. Euro7)
- Variety of powertrain Acceleration of eMobility
- Autonomous Driving: Cars L3, Trucks L4/5



- R&D budgets generally on high level
- New cooperations
- Global R&D networks



Current market and customer environment: Other industries



Corona-virus with adverse impact on civil aero; non-civil sectors more resilient



Med-tech resilient; New Certification supportive



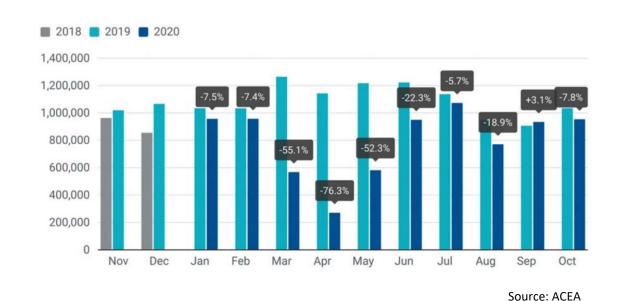
Electrical, electronics, machinery and plant engineering industries expect deterioration in orders.



Global market for power engineering probably rather resilient.



Car demand EU27: Recovery remains volatile



Trough reached in April

Recovery from May

Set-back in August

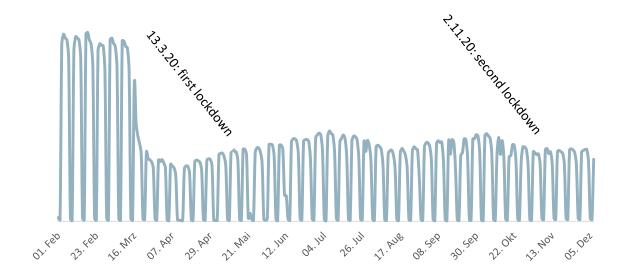
September with growth for the first time in 2020

October down again as "second wave" loomed

November/December expected to suffer from local shutdowns



Corona-virus: protection of employees



In-office time recording significantly dropped since week 12

Up to 7,000 access points for mobile work available

Efficient use of infrastructure as mobile work will remain part of our future work model

Opportunities but also challenges for employees and management



Corona-virus: keep capacities up and running

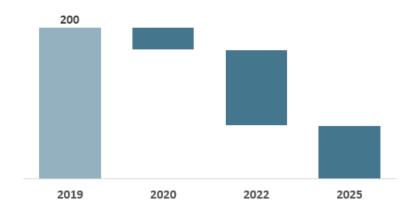


TISAX certification as competitive advantage: The TISAX (Trusted Information Security Assessment Exchange) model has been developed under the aegis of the VDA to guarantee a unified level of data security at all the parties involved. TISAX allows information security assessments to be recognized at all companies in the automotive industry and provides a common standard for auditing and for sharing information.




Corona-virus: focus on balance sheet and cash

- Gross liquidity: EUR 187m (FY 2019/2020)
- CapEx: -22% yoy in FY 2019/2020 (focus on completion of test centers)
- Undrawn credit facilities: EUR >200m
- Debenture bond (Schuldschein) of EUR 200m with long maturity profile and without covenants





Corona-virus summary



- Weathering the crisis as top priority
 - > Protect employees
 - > Keep operational capacities up and running
 - > Limit financial impact
- Immediate cost "shut-down" in place: procurement, CapEx, hiring, tier-2, marketing, trainings, business travels, consultants, wages/salaries including management, ...
- Reduction of accrued overtime, holidays and shut-down periods (Betriebsruhe) in subsidiaries
- Know-how preserved by using short-time working schemes in Germany and abroad
- Sustainable cost reduction measures launched: infrastructure, alignment of capacities

Corona-virus: summary





The Bertrandt Pandamic Team in charge since early March; 144* infections group-wide so far



Severe impact on financials in FY 19/20



Ramp-up of group-wide mobile work from March 16th



Short-time work where necessary, stringent cost cutting, board/management to voluntarily forego remuneration



More than 50% of employees in mobile work, ~7,000 remote access points, TISAX certification



Heterogeneous customer behaviour



Very limited visibility



Mid- to long-term: increasing share of cost optimization and flexibilization beneficial for ESP. Mega trends remain valid.





Four mega trends transforming the automotive sector



Prepared for the future

Consistent and sustainable focus on the future









Bertrandt Powertrain Solution Center



Volume of capital spending of around EUR 80 million with new buildings at our locations in:

- Wolfsburg (opened)
- Munich (due in early 2021)

8 all-wheel-drive climatic chassis dynamometer with 2 height chambers

Altitude simulation up to 4,200 m Temperature range from -25 °C to +45 °C Velocities of up to 300 km/h

Validation and homologation of all types of powertrains such as BEV, PHEV, HEV, ICE, FCV (fuel cell), HFCV (hydrogen FC), AFC (alternative fuels)

Environmental simulations

Real Driving Emissions

Euro 7 ready

Validation of vehicle handling/fuel consumption/emissions

High-voltage battery test centre



New building work at the Ehningen location with an investment volume of over EUR 15 million.

Extensive existing know-how combined with state-of-the-art technology

24 HV channels

9.600 kW HV

12 climate chambers , temparature range from -60 °C to +120 °C

Validation of various high-voltage batteries under various climate and load conditions

HV component and complete vehicle

Construction of battery prototypes in special high-voltage workshop

Design of battery housings, integration and development of battery management systems, full range of electronics engineering

Bertrandt Medical




Expansion of resources and service portfolio to meet special medical technology requirements

Classic product development

Increased demand for quality management, regulatory affairs, risk management, equipment qualification and process validations

ISO certification in 2020 to meet high regulatory and extraordinary safety and quality requirements. Prerequisite for further growth.

CLIFE: Digital Twin Solution



Do you know how much added value your factory, your facility, your individual machine's data can generate?

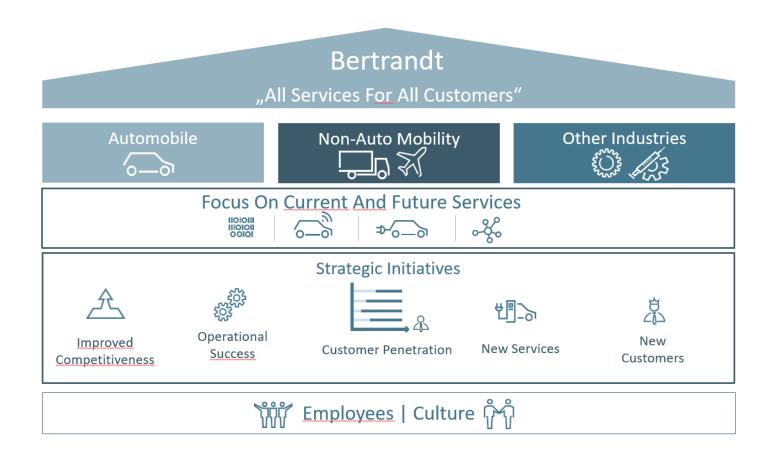
Many companies are facing the challenge of using existing data to their advantage

CLIFE ensures that you have the most important information to hand, anytime and anywhere

CLIFE is a true digital twin of any machine



Implementation of strategic measures



Strategic reorganisation in place

Divisional set-up with focus on services and sales to cope with changing market dynamics

Diversified customer approach



Implementation of strategic measures

Mid- to long-term growth enabled by...

Focus on range of services

- Current and future services
- Profitable growth
- Portfolio adjustments

Pooling and strengthening skills

- Sharpening the technical profile
- Optimization of utilization
- Expert organization

Improvement of competitiveness

- Cost efficiency
- International project teams
- Digitization of processes

Existing and new clients

- Increase footprint with existing clients
- Solution provider
- Broadening customer base



Pooling of automotive competencies in four Divisions









Sales

Key Account



Divisions mit Units







Software Experts

Autonomous Mobility & Information Systems

eMobility Systems

Electronics & Virtual Testing Solutions

Design Solutions

Simulation Solutions

Engineering Integration & Management Services

Testing Solutions

eMobility
Testing Solutions

Vehicle & Prototype Services

Powertrain Solutions

Smart Production Solutions

After Sales & Next Media Solutions



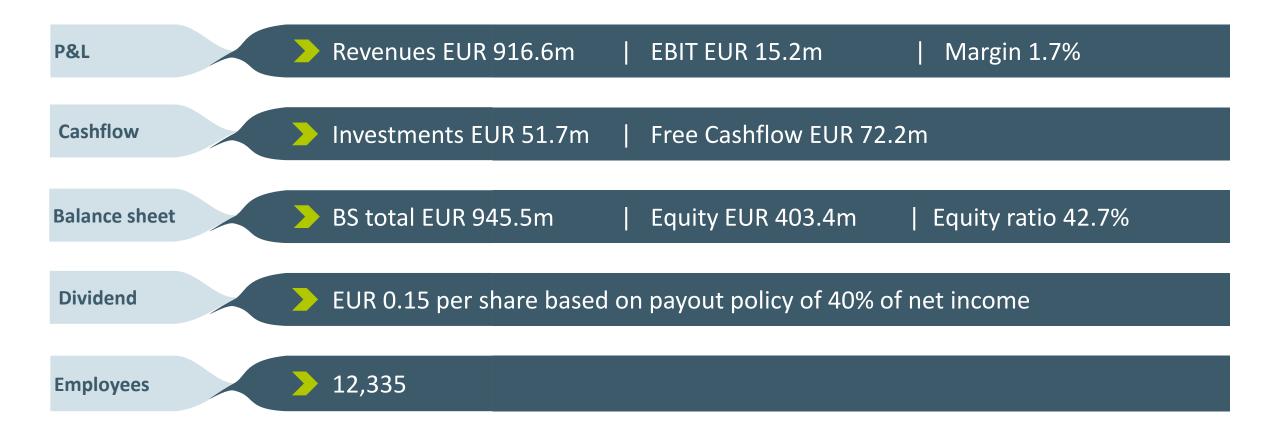
INVESTOR PRESENTATION

FY 2019/2020

Bertrandt AG



At a glance

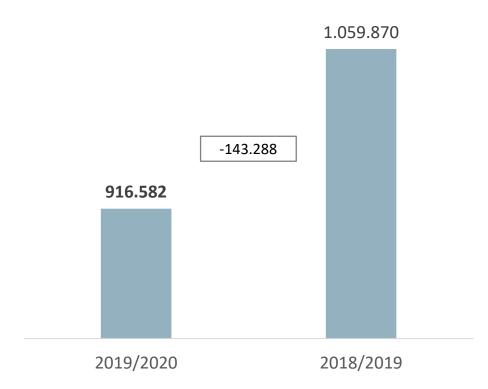




Total Revenues

Total revnues

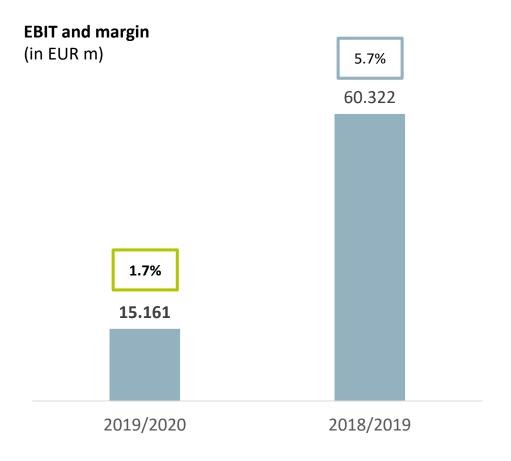
(in EUR m)



- Q1 inline with expectations, but pandemic and global recesssion impacted performance in the course of the fiscal year 2019/20
- Group revenues: -14% yoy
 - Germany -10% yoy
 - RoW -32% yoy (France)
- Segment performance
 - Digital Engineering -18% yoy
 - Physical Engineering -17% yoy
 - Elektric/Elektronic +1% yoy



EBIT

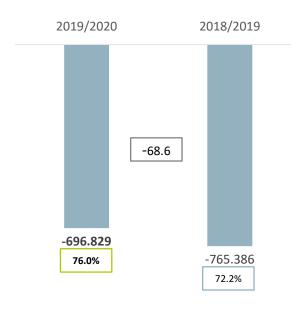


- Q1 on prior year level
- From Q2 increasing underutilization and project delays caused by global recession
- Ramp-up charges for strategic investments and restructuring charges linked with alignment of capacities
- Segments | Earnings contribution
 - Digital Engineering | EUR -8.7m
 - Physical Engineering | EUR +8.3m
 - Elektric/Elektronic | EUR +15.6m



Key expenditure figures

Personnel expenses (in EUR m)



- Flex instruments such as reduction of accured overtime, holidays and short-time work
- Structural alignment of capacities to market environment and natural fluctuation
- Salary waiver on all management levels

D&A (in EUR m)



D&A on prior year level (w/o IFRS 16)

Other operating expenses

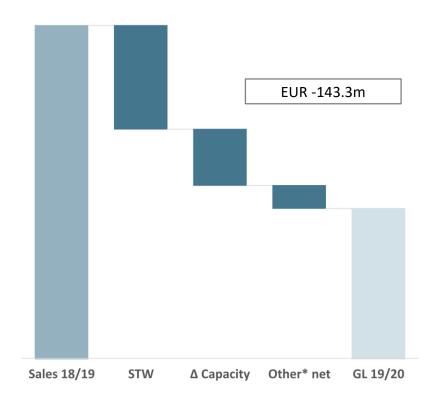
(in EUR m)



- Earnings enhancement program implemented and initial benefits realized
- Infrastructure expenses with future earnings potential

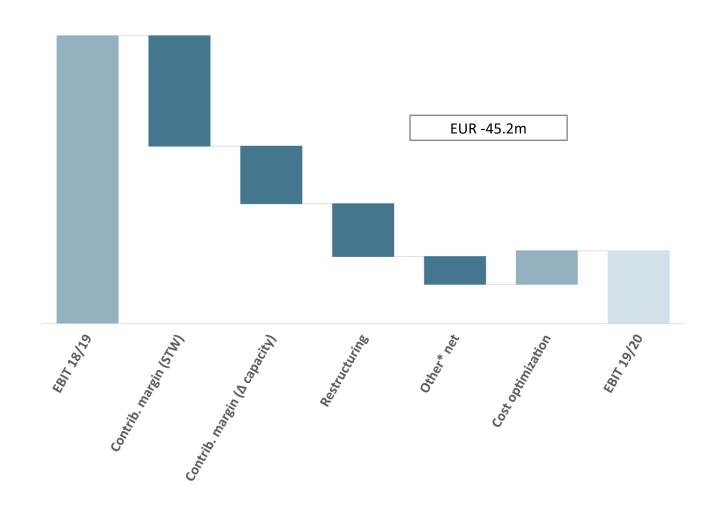


Total revenues impacted by...



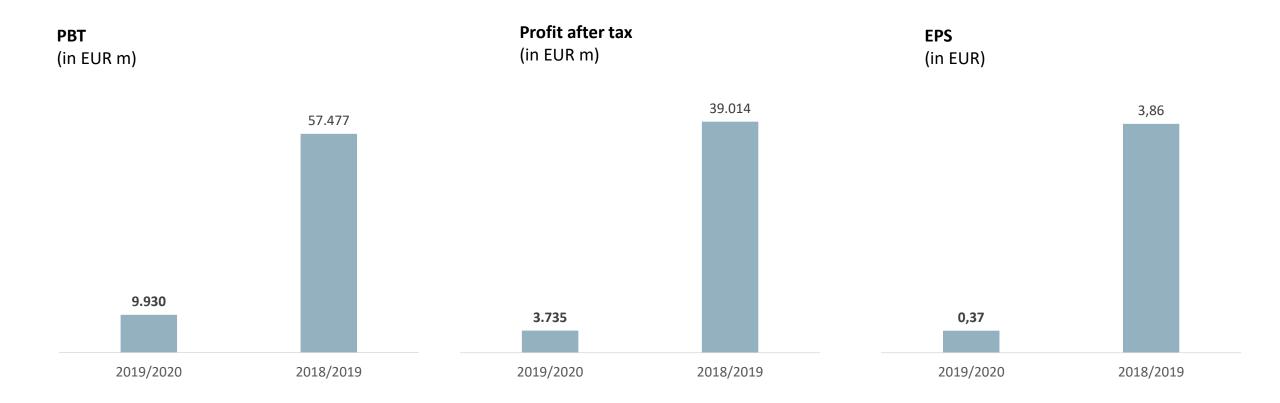


EBIT impacted by...





Earnings





Consolidated P&L

	2019/2020	% GL	2018/2019	% GL	Δ %	Δ TEUR	Δ TEUR
	In TEUR	N 100 100 100		V 100 TH			IFRS 16
P&L		0 00 00 00					
Total revenues	916,582	100.0%	1,059,870	100.0%	-13.5%	-143,288	
Other operating income	8,771	1.0%	17,406	1.6%	-49.6%	-8,635	
Material expenses	-76,943	-8.4%	-108,755	-10.3%	_	31,812	118
Personal expenses	-696,829	-76.0%	-765,386	-72.2%	-	68,557	
D&A	-54,356	-5.9%	-33,687	-3.2%	-	-20,669	-19,569
Other operating expenses	-82,064	-9.0%	-109,126	-10.3%	_	27,062	20,658
EBIT	15,161	1.7%	60,322	5.7%	-74.9%	-45,161	1,207
Financial result	-5,231		-2,845		-	-2,386	-2,158
Profit from ordinary activities	9,930		57,477		-82.7%	-47,547	
Other taxes	-3,162		-3,257		-	95	
Earning before taxes	6,768		54,220		-87.5%	-47,452	-951
Income taxes	-3,033		-15,206		-	12,173	269
Earnings after taxes	3,735		39,014		-90.4%	-35,279	-682
Earnings per share	0.37		3.86		-90.4%	-3.49	



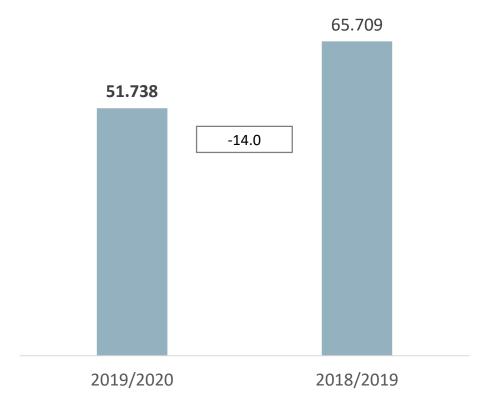
Overview Q4 2019/20

	Q4 19/20	% GL	Q4 18/19	% GL	Δ %	Δ TEUR
P&L		a so so so so				
Total revenues	202,873	100.0%	274,991	100.0%	-26.2%	-72,118
Other operating income	2,020	1.0%	11,012	4.0%	-81.7%	-8,992
Material expenses	-16,967	-8.4%	-39,887	-14.5%	-	22,920
Personal expenses	-155,259	-76.5%	-195,274	-71.0%	-	40,015
D&A	-14,370	-7.1%	-8,757	-3.2%	-	-5,613
Other operating expenses	-22,533	-11.1%	-27,892	-10.1%	-	5,359
EBIT	-4,236	-2.1%	14,193	5.2%	-	-18,429
Financial result	-1,333	0.07 10.00	-770		-	-563
Profit from ordinary activities	-5,569		13,423		-	-18,992
Other taxes	-609		-744		-	135
Earning before taxes	-6,178	00 OF 100 OF 1	12,679	1	-	-18,857
Income taxes	793		-3,976		-	4,769
Earnings after taxes	-5,385	or our ou our v	8,703	1 = =	-	-14,088
Earnings per share	-0.53		0.86		-	-1.40



Financial and asset position

CapEx (in EUR m)



- Customer-oriented enhancement of business model
 Bertrandt Powertrain Solution Center in Tappenbeck and Freising
 - Validation and homologation of all types of powertrain technologies such as BEV, PHEV, HEV, ICE, FCV+HFCV, AFC
 - Altitude and climate simulation.
 - Velocities of up to 300 km/h

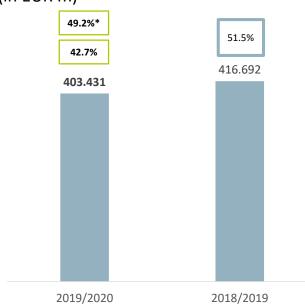




Financial and asset position

Equity and equity ratio

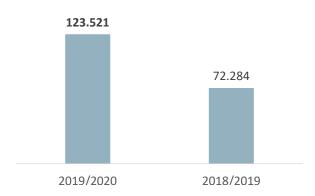
(in EUR m)



^{*}Equity ratio w/o IFRS16 effects

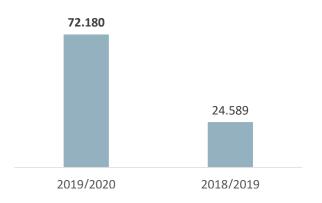
 Strong equity ratio despite impact from IFRS 16

Cashflow from operating activities (in EUR m)



- Working capital management drives cashflow generation
- Increase of non-cash D&A expenses (IFRS 16)

Free Cashflow (in EUR m)



- CapEx limited to strategic investments
- GJ 19/20 | EUR -48.5m
- GJ 18/19 | EUR -62.3m



Consolidated Balance Sheet

	2019/2020	2018/2019	Δ %	Δ TEUR	Δ TEUR
					IFRS 16
Assets					
Property, plant and equipment	413,056	302,855	36.4%	110,201	95,668
Non-current assets	464,797	340,563	36.5%	124,234	123,715
Cash and cash equivalents	187,233	91,491	104.6%	95,742	-
Current assets	480,662	468,099	2.7%	12,563	-
Total assets	945,459	808,662	16.9%	136,797	123,715
Equity and Liabilities					
Equity	403,431	416,692	-3.2%	-13,261	684
Non-current liabilities	344,598	239,245	44.0%	105,353	104,335
Current liabilities	197,430	152,725	29.3%	44,705	20,064
Total equity and liabilities	945,459	808,662	16.9%	136,797	123,715

- Equity ratio: 42.7% (49.2% w/o IFRS 16)

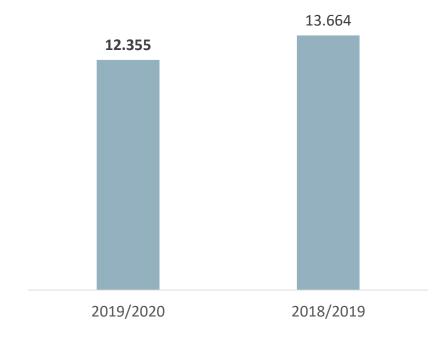
- Gearing: 51% (27% w/o IFRS 16)

- NFD/EBITDA: 2.9x (1.5x w/o IFRS 16)



Human resources

Employees as of 30th September



- Comprehensive know-how in Electronics and Software development as well as in Physical Validation
- Alignment of capacities
 caused by pandemic burdens especially in France
- BCC capacity
- EUR >6m investments in training and qualification of employees
- Award-wining employer



INVESTOR PRESENTATION

OUTLOOK


Bertrandt AG







Short-term forecast



- Economic uncertainty persists and is even increasing with "second wave" materializing
- Extraordinary uncertainty for guidance
- Generally two scenarios in FY 2020/2021 possible depending on easing or worsening of the pandemic environment
- Any narrowing of guidance will be frequently examined, but depends on the overall economic and industry-specific environment



Outlook: R&D budgets determine the future success

Volkswagen Group raises investments in future technologies to EUR 73 billion

Planning Round 69 includes capex and R&D investments for electrification, hybrid power-trains and digital technology for the next five years

Quelle: Automotive World

Audi führend bei Patentanmeldungen für Elektroantriebe

Bei den Patentanmeldungen für Elektroantriebe nimmt Audi in Deutschland eine Führungsrolle ein.

Quelle: Automobil Produktion

BMW will in den nächsten fünf Jahren 30 Milliarden Euro in Forschung und Entwicklung stecken. Nur Daimler fährt seine hohen Investitionen der Vorjahre etwas zurück. Gespart werde bei den Verbrennern, betont Konzernchef Ola Källenius, nicht bei E-Antrieb und Digitalisierung.

Quelle: zeit.de

Daimler Is Bullish on Its Electrified Future

Quelle: Assembly Magazine

"Neue Technologien sind der Schlüssel zur Zukunft der Mobilität. Bis 2025 nehmen wir mehr als 30 Milliarden Euro für Forschung und Entwicklung in die Hand, um unsere Rolle als Innovationsführer weiter auszubauen."

Ouelle: Oliver Zipse (CEO), BMW



We set the course for the future



- Counter-measures installed to weather the impact of the pandemic
- Liquidity and cash safeguarded
- Strategic investments in mega trends
- Dedicated organizational alignment to changing market dynamics
- Market provides opportunities and trends for a successfull future



Back-up: Financial calendar

10 December 2020 FY 2019/2020, Analyst and Press conference

24 February 2021 Q1 release

10 March 2021 Annual General Meeting (virtual)

20 May 2021 Q2 release, Capital Market Day

09 August 2021 Q3 release

09 December 2021 FY 2020/2021, Analyst and Press conference

23 February 2022 Annual General Meeting

bertrandt



Thank you for your attention



Contact details

Markus Ruf

Member of the Board, Finance

Björn Voss

Head of Investor Relations

Managing Director Finance (Bertrandt Ingenieurbüro GmbH)



Bertrandt AG, Birkensee 1, 71139 Ehningen



+49 7034 656 4201



bjoern.voss@bertrandt.com



www.bertrandt.com



Legal notice

This presentation contains inter alia certain foresighted statements about future developments, which are based on current estimates of management. Such statements are subjected to certain risks and uncertainties. If one of these factors of uncertainty or other imponderables should occur or the underlying accepted statements proved to be incorrect, the actual results could deviate substantially from or implicitly from the expressed results specified in these statements We have neither the intention nor do we accept the obligation of updating foresighted statements constantly since these proceed exclusively from the circumstances on the day of their publication.

As far as this presentation refers to statements of third parties, in particular analyst estimations, the organization neither adopts these, nor are these rated or commented thereby in other ways, nor is the claim laid to completeness in this respect.